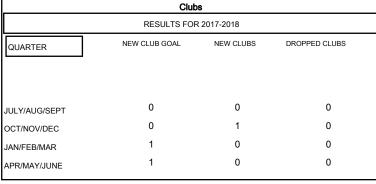


## MONTHLY MEMBERSHIP PROGRESS REPORT

District 40 N

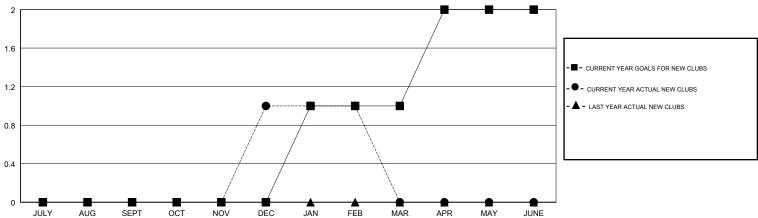
Results as of: 02/28/2018

## GMT: WILLIAM PHILLIPI LOCATION NEW MEXICO GMT CA Clubs RESULTS FOR 2017-2018 RESULTS FOR 2017-2018

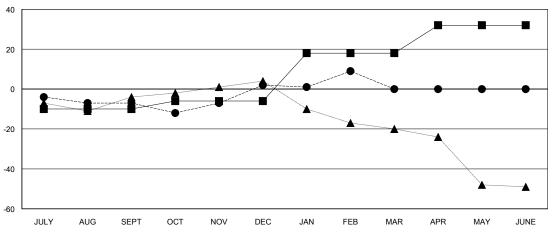


Members						
RESULTS FOR 2017-2018						
QUARTER	MEMBER GROWTH NET GOAL	MEMBER GROWTH ACTUAL	DROPPED MEMBERS ACTUAL (including transfers)			
JULY/AUG/SEPT	-10	22	25			
OCT/NOV/DEC	4	49	36			
JAN/FEB/MAR	24	10	3			
APR/MAY/JUNE	14	0	0			

## GOALS AND ACTUAL NEW CLUBS CUMULATIVE



## GOALS AND ACTUAL MEMBERS CUMULATIVE



-■- MEMBER GROWTH NET GOAL	
- ● - MEMBER GROWTH ACTUAL	
- ▲ - LAST YEAR MEMBERSHIP ACTUAL	
	_

DROPPED CLUBS: 0	
DROPPED MEMBERS	
DECEASED	6
CLUB CANCELLED	0
OTHER	58
TOTAL	64

17 CLUBS OF 29 ADDED 1 OR MORE	
NEW MEMBERS	

	TOTAL FAMILY UN
CLICK HERE FOR CUMULATIVE	
MEMBERSHIP DATA	

	FEMALE	210 (39.25%)	
	Women Percentage Fis	scal Year Goal: 50%	
_			
	TOTAL FAMILY UNIT MEN	MBERS	107
	FAMILY MEMBERS PAYIN	IG HAI F	56
	DUES	TO TIME!	
	DUES		

325 (60.75%)

**GENDER DISTRIBUTION** 

MALE